



Editable voice alarms, Harmony XVS, black, mounting 96mm DIN rail, NPN, 12...24V DC

XVSV9BBN

Product availability: Non-Stock - Not normally stocked in distribution facility

Price*: 160.00 USD

Main

Range of Product	Harmony XVS
Product or Component Type	Editable electronic alarm
Beacon or indicator bank unit type	Sound unit
Device short name	XVSV

Complementary

Color	Dark grey	
Input type	Bit 6 channel input Binary 63 channel input	
Assembly style	Ready assembled	
Material	PC (polycarbonate): body PC (polycarbonate): back cover TPE (thermoplastic elastomer): front panel NBR (nitrile butadiene rubber)	
marking	CE	
Overvoltage category	Class II EN/IEC 61140	
Mounting Support	96 mm DIN rail	
[Us] rated supply voltage	1224 V DC	
[Ue] rated operational voltage	1030 V DC	
[Ui] Rated Insulation Voltage	250 V	
Inrush current	30 A	
Associated fuse rating	1 A	
[Uimp] rated impulse withstand voltage	2.5 kV IEC 60947-1	
Power consumption in W	3.8 W	
Current consumption	160 mA 24 V DC	
clamping connection capacity	<= 1 x 1.5 mm²	
Device Application	Subway Printing Packaging	
Mounting diameter	4.1 in (105 mm)	
Width	4.1 in (105 mm)	
Height	4.1 in (105 mm)	

Price is "List Price" and may be subject to a trade discount – check with your local distributor or retailer for actual price.

Depth	2.0 in (50.1 mm)
Net Weight	0.591 lb(US) (0.268 kg)

Environment

Discrete output type	NPN
Signalling type	Adjustable vocal sound
Standards	EN/IEC 60947-5-1
Protective treatment	тс
Ambient Air Temperature for Storage	-4140 °F (-2060 °C)
Ambient Air Temperature for Operation	14131 °F (-1055 °C)
Pollution degree	2
Relative humidity	3585 % without condensation
Vibration resistance	7 gn
IP degree of protection	Panel mounted IP65 EN/IEC 60529 Wall mounted IP20
Noise level	097 dB stop or suppress)1 m

Ordering and shipping details

Category	US100XV22617
Discount Schedule	00XV
GTIN	3606480623882
Returnability	No
Country of origin	ID

Packing Units

Unit Type of Package 1	PCE
Number of Units in Package 1	1
Package 1 Height	3.54 in (9.0 cm)
Package 1 Width	5.12 in (13.0 cm)
Package 1 Length	6.89 in (17.5 cm)
Package 1 Weight	19.3 oz (546.0 g)
Unit Type of Package 2	S03
Number of Units in Package 2	12
Package 2 Height	11.81 in (30.0 cm)
Package 2 Width	11.81 in (30.0 cm)
Package 2 Length	15.75 in (40.0 cm)
Package 2 Weight	15.745 lb(US) (7.142 kg)



Green PremiumTM **label** is Schneider Electric's commitment to delivering products with best-inclass environmental performance. Green Premium promises compliance with the latest regulations, transparency on environmental impacts, as well as circular and low-CO₂ products.

Guide to assessing product sustainability is a white paper that clarifies global eco-label standards and how to interpret environmental declarations.

Learn more about Green Premium >

How we assess product sustainability >





Transparency RoHS/REACh

Well-being performance



Mercury Free



Rohs Exemption Information

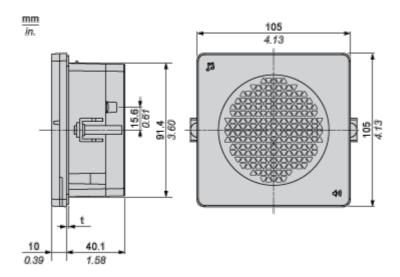
Yes

Certifications & Standards

Reach Regulation	REACh Declaration	
Eu Rohs Directive	Pro-active compliance (Product out of EU RoHS legal scope)	
China Rohs Regulation	China RoHS declaration	
Environmental Disclosure	Product Environmental Profile	
Circularity Profile	End of Life Information	
California Proposition 65	WARNING: This product can expose you to chemicals including: Lead and lead compounds, which is known to the State of California to cause cancer and birth defects or other reproductive harm. For more information go to www.P65Warnings.ca.gov	

Dimensions Drawings

Dimensions



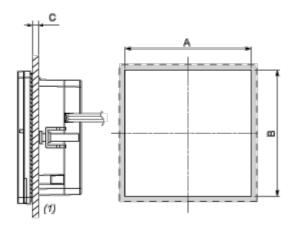
(t): Waterproof rubber (1.6 mm / 0.06 in.)

Product data sheet

XVSV9BBN

Mounting and Clearance

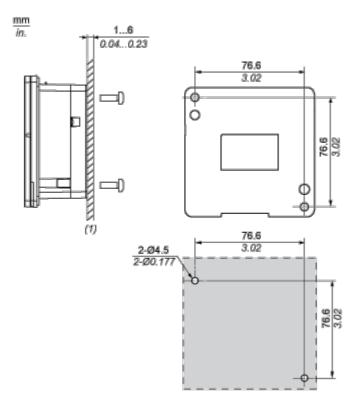
Panel Cut Dimensions



(1) Installation panel

Α	В	С
92 +0.6/0 mm (3.62 +0.0236/0 in.)	92 +0.6/0 mm (3.62 +0.0236/0 in.)	14 mm (0.040.15 in.)

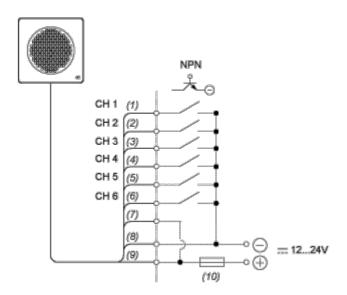
Wall Mount Dimensions



(1) Installation panel

Connections and Schema

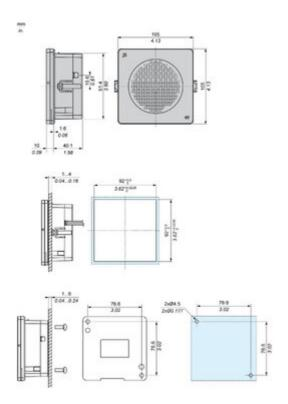
Wiring Diagram



- (1) Green
- (2) Yellow
- (3) Brown
- (4) Blue
- (5) Purple
- (6) Gray
- (7) White
- (8) Black
- (9) Red
- (10) Fuse (Rated current:1 A)

Technical Illustration

Dimensions



Technical Illustration

Wiring diagram

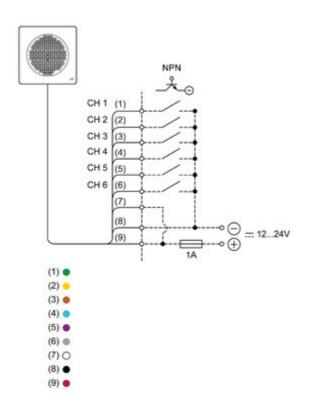


Image of product / Alternate images

Alternative











